


### Vishay Foil Resistors

# High Precision Voltage Divider Resistors with TCR Tracking to <u>0.5 ppm/°C</u> and Tolerance Match to <u>0.005 %</u> (50 ppm)



Any value at any ratio available within resistance range

#### INTRODUCTION

Vishay Bulk Metal<sup>®</sup> foil technology outperforms all other technologies available today for applications that require high precision and high stability.

Models 300144 and 300145 offer low TCR (both absolute and tracking), excellent load life stability, tight tolerance, excellent ratio stability, low thermal EMF, low current noise and non sensitivity to ESD - all in one package.

Model 300145 is a pair-of 300144 elements back to back in a single molded package.

By taking advantage of the overall stability and reliability of Vishay Bulk Metal foil resistors, designers can significantly reduce circuit errors and greatly improve overall circuit performances.

Our application engineering department is available to advise and make recommendations. For non-standard technical requirements and special applications. Please contact us.

#### **FEATURES**

 Temperature coefficient of resistance (TCR): absolute:

± 2 ppm/°C typical (- 55 °C to + 125 °C, + 25 °C ref.) tracking: 0.5 ppm/°C



• Tolerance: absolute and matching to 0.005 %

- Power rating: 0.2 W at 70 °C, for the entire resistive element R1 and R2, divided proportionally between the two elements
- Ratio stability: < 0.001 % (10 ppm) 0.2 W at 70 °C for 2000 h
- Maximum working voltage: 200 V
- Electrostatic discharge (ESD) above 25 000 V
- · Non inductive, non capacitive design
- · Rise time: 1 ns without ringing
- Current noise: < 40 dB
- Thermal EMF: 0.05 μV/°C typical
- Voltage coefficient: < 0.1 ppm/V
- Non inductive: < 0.08 μH
- · Non hot spot design
- Terminal finishes available: lead (Pb)-free

tin/lead alloy

- Any value available within resistance range (e.g. 1K2345)
- Prototype samples available from 48 h. For more information, please contact <u>foil@vishay.com</u>
- For better performances see 300144Z, 300145Z (Z-Foil) datasheet

#### **APPLICATIONS**

- · Instrumentation amplifiers
- · Bridge networks
- Differential amplifiers
- Military
- Space
- Medical
- · Automatic test equipment
- Down-hole (high temperature)

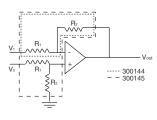


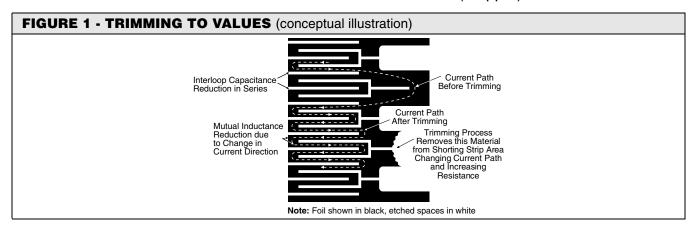
TABLE 1 - MODELS 300144 AND 300145 SPECIFICATIONS										
MODEL	RESISTANCE RATIO	ABSOLUTE TCR (- 55 °C to + 125 °C, + 25 °C Ref.)	TCR TRACKING	TOLERANCE						
		TYPICAL AND MAX. SPREAD		ABSOLUTE	MATCH					
	1:1		0.5 ppm/°C	± 0.005%	0.005%					
300144	4:1	. 0.222/00	1.0 ppm/°C	± 0.005%	0.005%					
300145	10:1	± 2 ppm/°C ± 3 ppm/°C	1.0 ppm/°C	± 0.01%	0.01%					
	> 10:1		1.5 ppm/°C	± 0.01%	0.01%					

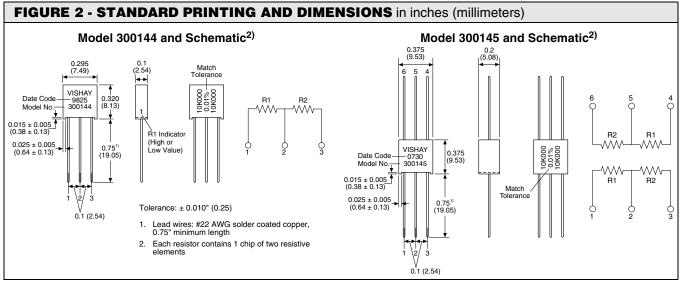
<sup>\*</sup> Pb containing terminations are not RoHS compliant, exemptions may apply

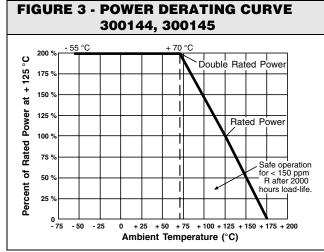
Vishay Foil Resistors

High Precision Voltage Divider Resistors with TCR Tracking to <u>0.5 ppm/°C</u> and Tolerance Match to <u>0.005 %</u> (50 ppm)



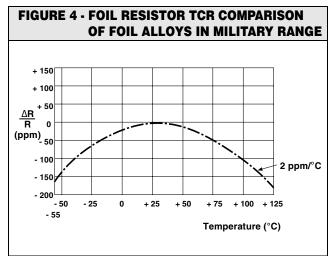






**Note:** Power is proportional to the divider ratio Example: In a 300144 (1K/10K dual), the power rating would be 18 mW on the 1K and 182 mW on the 10K, for a total of 200 mW on R1 + R2.

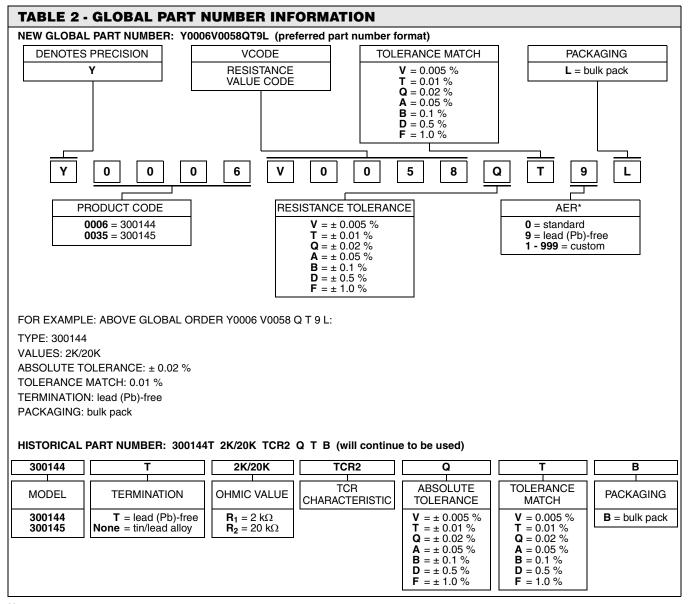
$$P1 = \left(\frac{R1}{R1 + R2}\right)P \qquad P2 = \left(\frac{R2}{R1 + R2}\right)P$$





High Precision Voltage Divider Resistors with TCR Tracking to <u>0.5 ppm/°C</u> and Tolerance Match to <u>0.005 %</u> (50 ppm)

Vishay Foil Resistors



#### Note

<sup>\*</sup> For non-standard requests, please contact application engineering.

# 300144, 300145

Vishay Foil Resistors

High Precision Voltage Divider Resistors with TCR Tracking to <u>0.5 ppm/°C</u> and Tolerance Match to <u>0.005 %</u> (50 ppm)



TABLE 3 - RESISTANCE VALUE CODE LIST FOR POPULAR RATIOS (other values available on request)													
300144 RATIOS					300145 RATIOS								
VCODES	R1	R2	VCODES	R1	R2	VCODES	R1	R2	R3	R4			
V0009	20K	20K	V0002	5K	5K	V0008	10K	10K	10K	10K			
V0010	20K	10K	V0026	ЗК	19K2	V0019	5K	5K	5K	5K			
V0100	20K	2K	V0156	ЗК	6K	V0092	1K	7K812	7K812	1K			
V0055	19K4	9K7	V0158	2K7	10K	V0023	500R	500R	500R	500R			
V0223	17K5	20K	V0058	2K	20K	V0047	100R	8K8	100R	8K8			
V0097	15K	15K	V0030	2K	18K	V0051	100R	10K	100R	10K			
V0094	10K	20K	V0029	2K	4K	V0051	100R	10K	100R	10K			
V0001	10K	10K	V0103	2K	зк	V0227	350R	350R	350R	350R			
V0042	10K	8K323	V0059	2K	2K	-	-	-	-	-			
V0006	10K	2K	V0103	1K5	зк	-	-	-	-	-			
V0226	9K	10K	V0032	1K	16K	-	-	-	-	-			
V0003	9K	1K	V0121	1K	2K	-	-	-	-	-			
V0013	8K	16K	V0004	1K	1K	-	-	-	-	-			
V0107	6K	20K	V0022	511R	16K2	-	-	-	-	-			
V0014	6K	7K	V0162	500R	15K	-	-	-	-	-			
V0159	5K5	7K7	V0091	500R	500R	-	-	-	-	-			
V0005	5K	10K	V0061	300R	300R	-	-	-	-	-			

Document Number: 63045 Revision: 21-Nov-07



Vishay

## **Disclaimer**

All product specifications and data are subject to change without notice.

Vishay Intertechnology, Inc., its affiliates, agents, and employees, and all persons acting on its or their behalf (collectively, "Vishay"), disclaim any and all liability for any errors, inaccuracies or incompleteness contained herein or in any other disclosure relating to any product.

Vishay disclaims any and all liability arising out of the use or application of any product described herein or of any information provided herein to the maximum extent permitted by law. The product specifications do not expand or otherwise modify Vishay's terms and conditions of purchase, including but not limited to the warranty expressed therein, which apply to these products.

No license, express or implied, by estoppel or otherwise, to any intellectual property rights is granted by this document or by any conduct of Vishay.

The products shown herein are not designed for use in medical, life-saving, or life-sustaining applications unless otherwise expressly indicated. Customers using or selling Vishay products not expressly indicated for use in such applications do so entirely at their own risk and agree to fully indemnify Vishay for any damages arising or resulting from such use or sale. Please contact authorized Vishay personnel to obtain written terms and conditions regarding products designed for such applications.

Product names and markings noted herein may be trademarks of their respective owners.

Revision: 18-Jul-08

Document Number: 91000 www.vishay.com